



IJA ENERG енергия · ενεργεια



NIBE F2040-8



















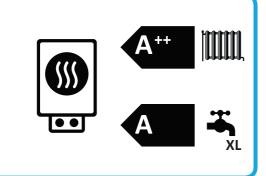


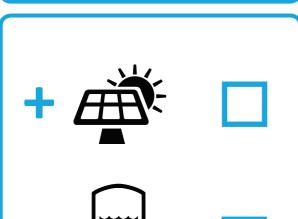



ENERG Y UA enepγua · ενεργεια IE IA

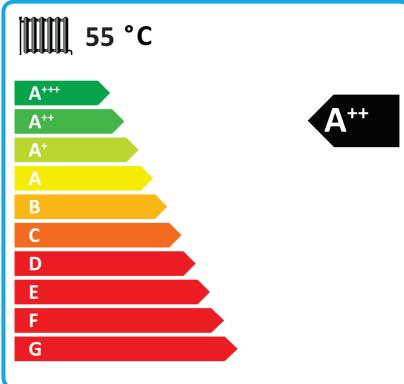


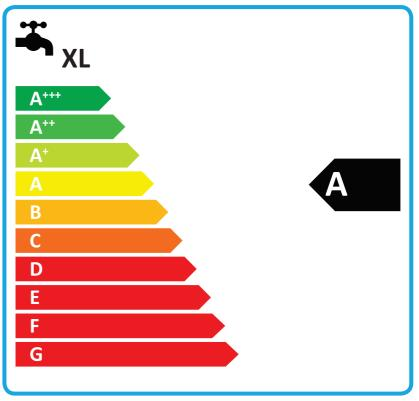
NIBE F2040-8 + VVM320











Supplier's name:	N			
Model:	NIBE F2040			
Temperature application	35	55	°C	
Declared load profile for water		XL		
heating		, <u> </u>		
Seasonal space heating energy	A++	A++		
efficiency class, average climate:	ATT	ATT		
Water heating energy efficiency		Α		
class, average climate:				
Rated heat output, average climate:	8,2	7,0	kW	
Annual energy consumption for	0000	4447	134//	
space heating, average climate	3882	4447	kWh	
Annual electricity consumption for	4000		1210/15	
water heating, average climate	I	689	kWh	
Seasonal space heating energy	470	407	2/	
efficiency, average climate:	172	127	%	
Water heating energy efficiency,		00		
average climate:		99		
Sound power level LWA indoors		35		
Rated heat output, cold climate:	9,0	10,0	kW	
Rated heat output, warm climate:	8,0	8,0	kW	
Annual energy consumption for	6264	8844	kWh	
space heating, cold climate	0204	0044	KVVII	
Annual electricity consumption for	1886		kWh	
water heating, cold climate	1000		KVVII	
Annual energy consumption for	1879	2333	kWh	
space heating, warm climate				
Annual electricity consumption for	1540		kWh	
water heating, warm climate Seasonal space heating energy		1		
efficiency, cold climate:	139	108	%	
Water heating energy efficiency,				
cold climate:	89		%	
Seasonal space heating energy	0.7-		1	
efficiency, warm climate:	225	180	%	
Water heating energy efficiency,	109		%	
warm climate:	109		%	
Sound power level LWA outdoors		dB		

Data for package fiche

Controller class	V		
Controler contribution to efficiency	4,0		%
Seasonal space heating energy efficiency of package, average climate:	176	131	%
Seasonal space heating energy efficiency class for package, average climate:	A+++	A++	%
Seasonal space heating energy efficiency of package, cold climate:	143	112	%
Seasonal space heating energy efficiency of package, warm climate:	229	184	%

Model(s):	NIBE F2040-8+ VVM 320 Air-to-water		
Type of heat source/sink:			
Low-temperature heat pump:	No		
Equipped with supplementary heater:	Yes		
Heat pump combination heater:	Yes		
Climate condition:	Average		
Temperature application:	Medium temperature (55 °C)		
A I' I I I FNI44005 IENI40447			



Applied standards: EN14825 and EN16147							
				Seasonal space heating energy			
Rated heat output	Prated	7,0	kW	efficiency	η_{s}	127	%
Declared capacity for part load at outdoor temp	erature Tj			Declared coefficient of performance for part	load at outdo	or temperat	ture Tj
Tj = -7 °C	Pdh	6,3	kW	Tj = -7 °C	COPd	1,94	kW
Tj = +2 °C	Pdh	3,9	kW	Tj = +2 °C	COPd	3,11	kW
Tj = +7 °C	Pdh	2,6	kW	Tj = +7 °C	COPd	4,42	kW
Tj = +12 °C	Pdh	3,7	kW	Tj = +12 °C	COPd	5,93	kW
Tj = biv	Pdh	6,6	kW	Tj = biv	COPd	1,83	kW
Tj = TOL	Pdh	5,9	kW	Tj = TOL	COPd	1,86	kW
Tj = -15 °C (if TOL < -20 °C)	Pdh		kW	Tj = -15 °C (if TOL < -20 °C)	COPd		kW
Bivalent temperature	T _{biv}	-8,6	°C	Operation limit temperature	TOL	-10	°C
Cycling interval capacity for heating	Pcych		kW	Cycling interval efficiency	COPcyc		-
Degradation co-efficient	Cdh	0,97	-	Heating water operating limit	WTOL	58	°C
Power consumption in modes other than active	mode			Supplementary heater			
Off mode	P _{OFF}	0,002	kW	Rated heat output	Psup	1,1	kW
Thermostat-off mode	P _{TO}	0,01	kW		•		
Standby mode	P_{SB}	0,015	kW	Type of energy input	Electric		
Crankcase heater mode	P _{CK}	0,03	kW				
Other items							
Capacity control	variable			Rated air flow rate, outdoors		3000	m³/h
				Rated water flow rate, indoor heat			
Sound power level, indoors/outdoors	L_WA	35/54	dB	exchanger		0,60	m³/h
				Rated brine or water flow rate,			
Annual energy consumption	Q_{HE}	4447	kWh	outdoor heat exchanger			m³/h
For heat pump combination heater:							
Declared load profile		XL		Water heating energy efficiency	η_{wh}	99	%
Daily alastriaity as a superstant		7.00	LAA/b	Daily five Leave superation			LAA/I-
Daily electricity consumption	Q _{elec}	7,69	kWh	Daily fuel consumption	Q _{fuel}		kWh
Annual electricity consumption	AEC	1689	kWh	Annual fuel consumption	AFC		GJ
Approved by:	lo						
Contact details	© NIBE E	nergy Sys	tems - E	3ox 14 - Hannabadsvägen 5 - 28521 Ma	rkaryd - Sv	weden	